WHAT WORRIES THE



January

2020

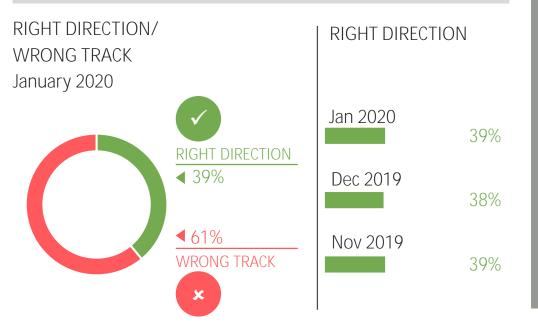


WORLD SUMMARY: JANUARY 2020

The majority (61%) of people around the world think things in their country are on the wrong track.

Poverty and social inequality currently occupies the top spot for global concern with 34% saying this.

Generally speaking, would you say things in this country are heading in the right direction, or are they off on the wrong track?



Base: Representative sample of adults aged 16-64 in 28 participating countries. c.18,000 per month.

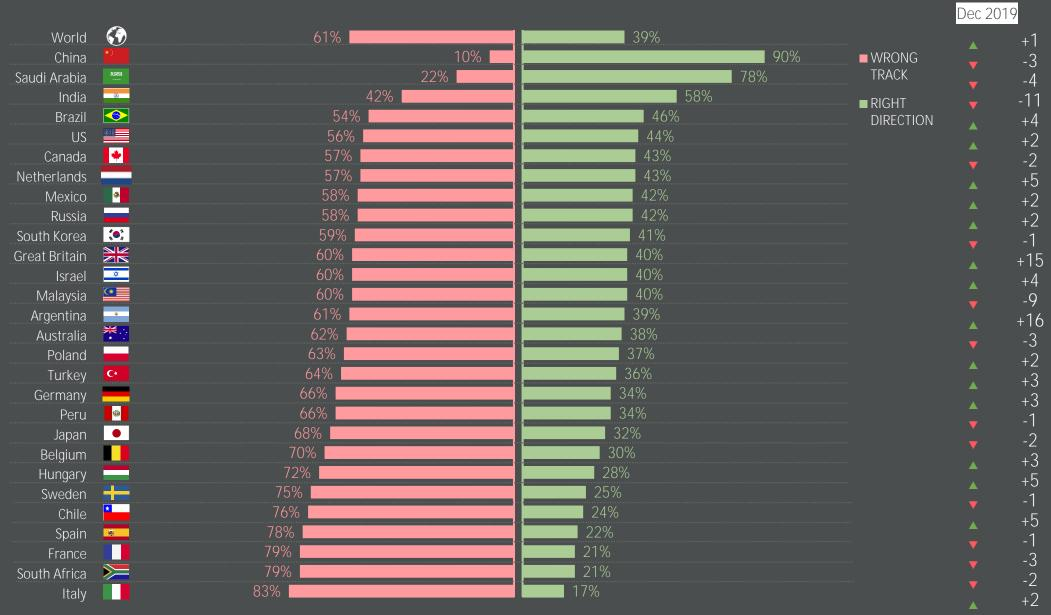
Source: Global Advisor

^{*}Please note that participants in China were not shown the full list of topics for this question. Financial/political corruption, poverty and social inequality, taxes, and rise of extremism were excluded from the list shown to Chinese participants.

COUNTRY COMPARISON

RIGHT DIRECTION/WRONG TRACK

% change compared with previous month:



Base: Representative sample of 19,508 adults aged 16-64 in 28 participating countries, December 20th 2019 - January 3rd 2018.

WORLD: RIGHT DIRECTION/ WRONG TRACK

Generally speaking, would you say things in this country are heading in the right direction, or are they off on the wrong track?

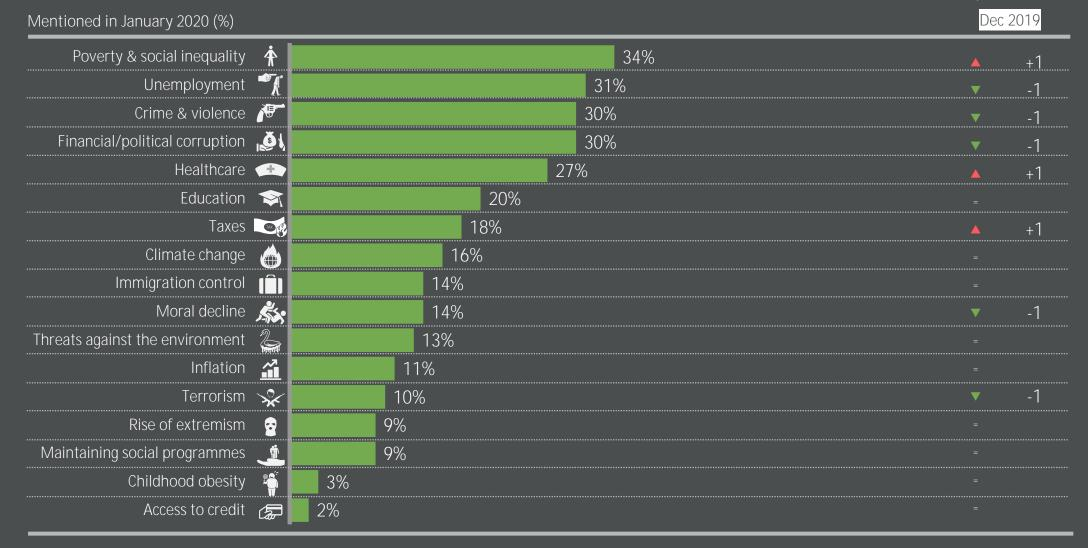


Base: Representative sample of adults aged 16-64, c.18,000 – 20,000 per month.

Source: Global Advisor

Which three of the following topics do you find the most worrying in your country?

% change compared with previous month:



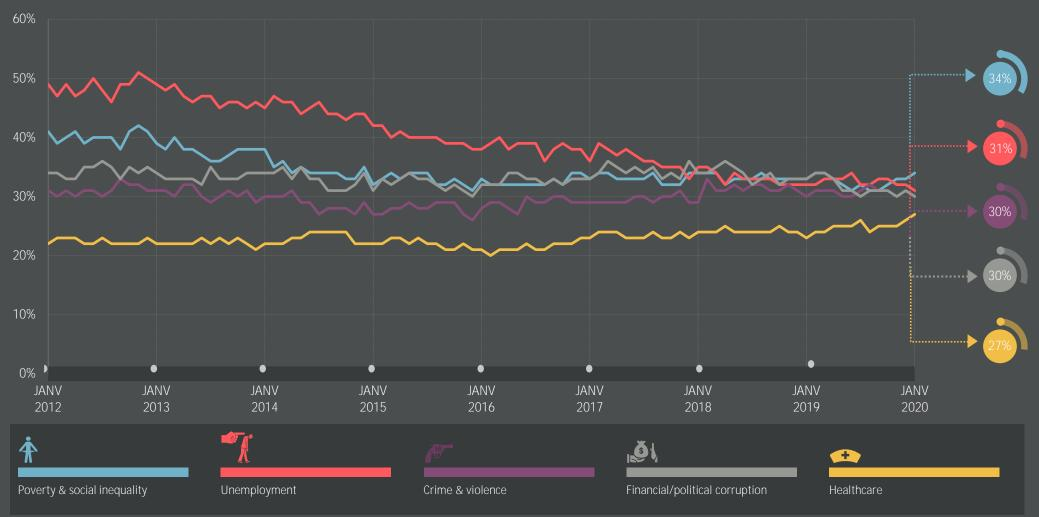
Base: Representative sample of adults aged 16-64. January 2020: 19,508; December 2019: 20,011. Source: Global Advisor



THE WORLD'S CURRENT TOP 5 WORRIES:

LONG-TERM TRENDS

Which three of the following topics do you find the most worrying in your country?



Base: Representative sample of adults aged 16-64, c.18,000-20,000 per month. Source: Global Advisor





COUNTRY COMPARISON

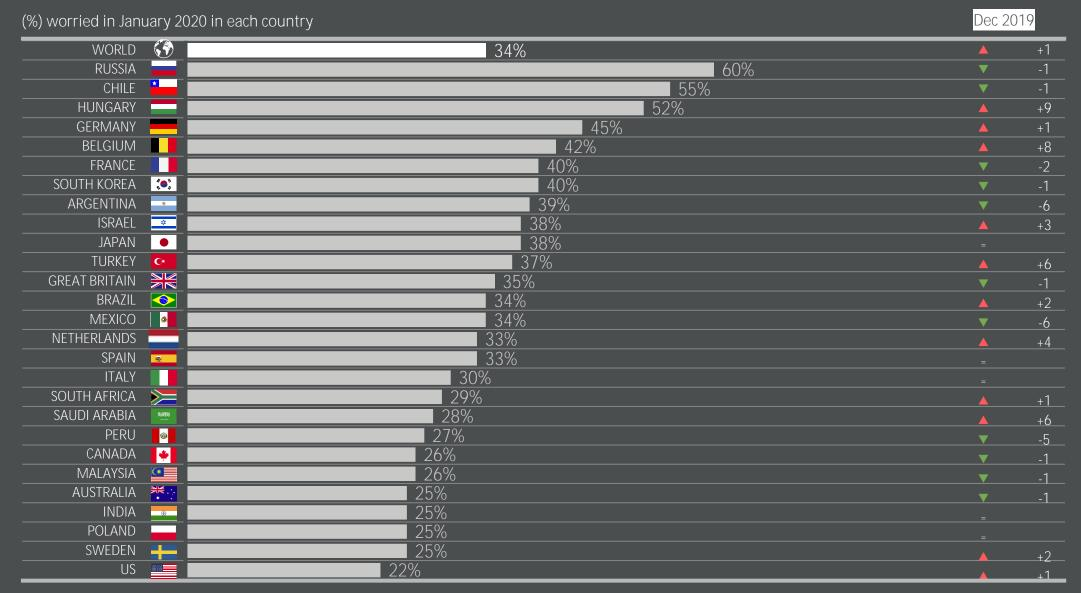
Country comparison of all 17 concerns



1 | POVERTY & SOCIAL INEQUALITY

Which three of the following topics do you find the most worrying in your country?

% change compared with previous month:

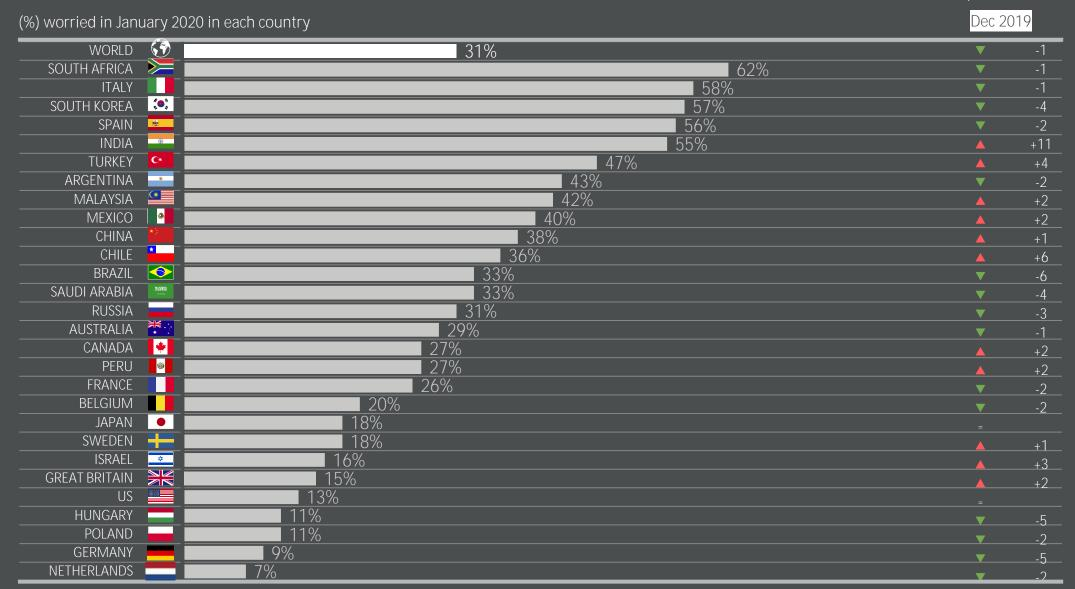




2 | UNEMPLOYMENT AND JOBS

Which three of the following topics do you find the most worrying in your country?

% change compared with previous month:

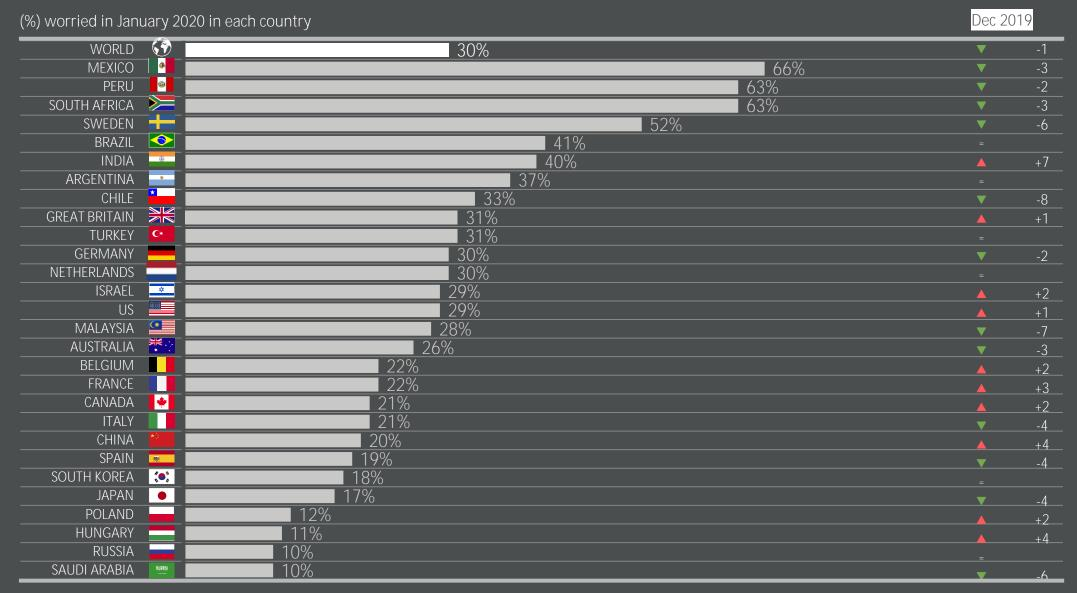




CRIME & VIOLENCE

Which three of the following topics do you find the most worrying in your country?

% change compared with previous month:

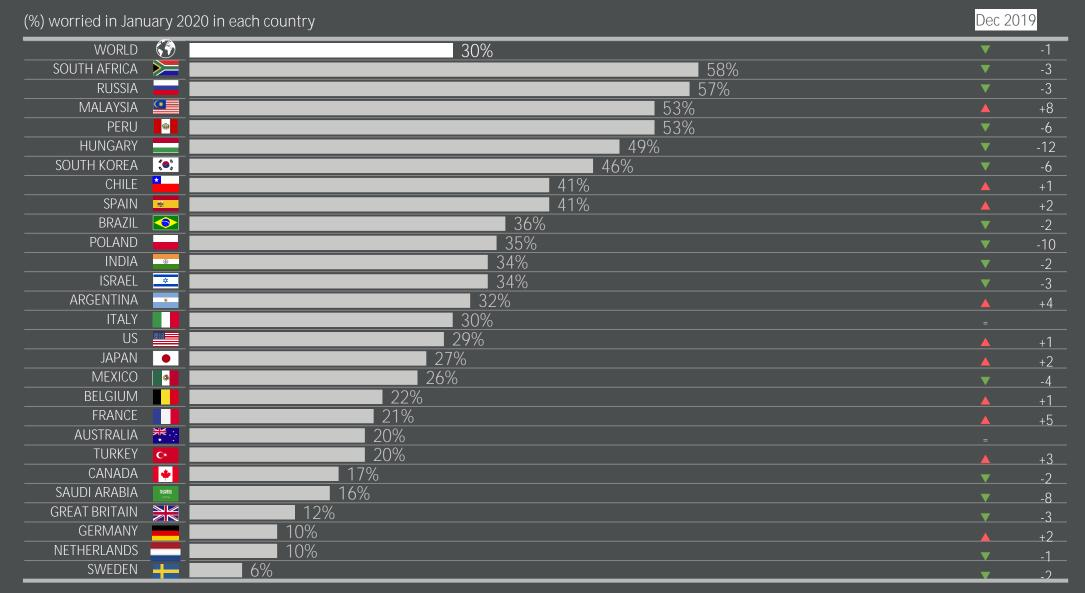




4 | FINANCIAL/POLITICAL CORRUPTION

Which three of the following topics do you find the most worrying in your country?

% change compared with previous month:

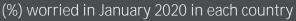




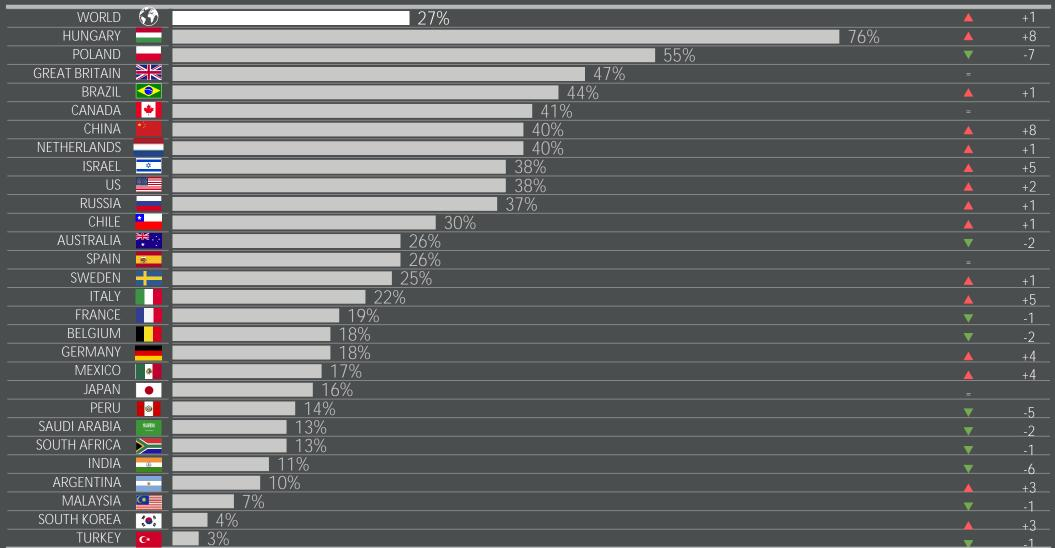
5 | HEALTHCARE

Which three of the following topics do you find the most worrying in your country?

% change compared with previous month:







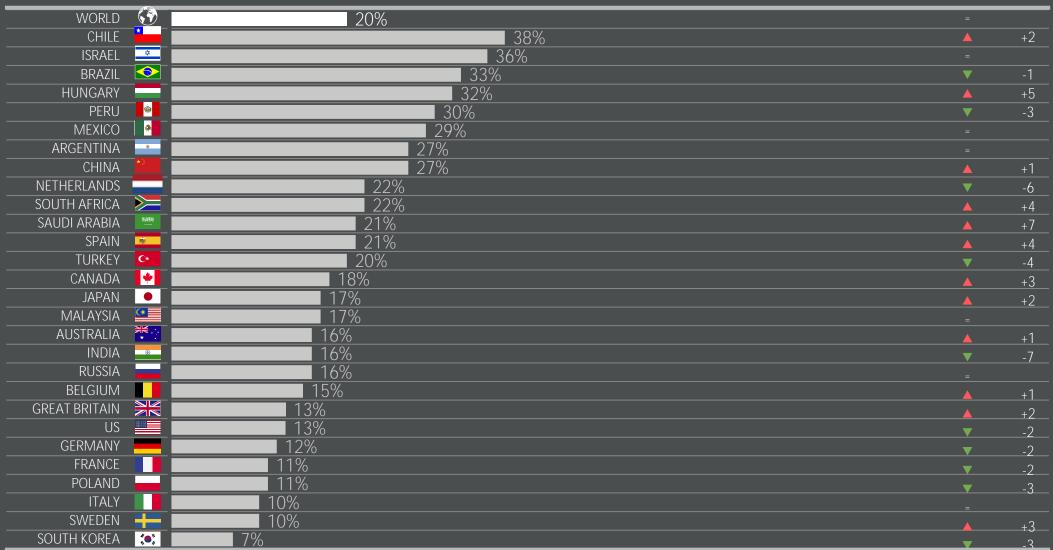
6 | EDUCATION

Which three of the following topics do you find the most worrying in your country?

% change compared with previous month:

(%)	worried in	January 2020 in eac	h country
-----	------------	---------------------	-----------

Dec 2019



TAXES

Which three of the following topics do you find the most worrying in your country?

% change compared with previous month:

(%) worried i	n January	2020 in	each	country
	,	J			,

Dec 2019 WORLD 18% SAUDI ARABIA 35% BELGIUM 34% -1 CANADA 33% ITALY 32% 28% FRANCE +1 POLAND 27% JAPAN 24% TURKEY 23% ARGENTINA +2 ISRAEL 21% * φ. MEXICO 20% RUSSIA 20% 6 BRAZIL 19% SOUTH KOREA 18% (0) MALAYSIA 💴 NETHERLANDS ----15% 15% SPAIN AUSTRALIA 14% **GERMANY** 14% 14% SWEDEN 14% INDIA 10% **GREAT BRITAIN** PERU 0 6% SOUTH AFRICA 6% 5% CHILE 5% HUNGARY



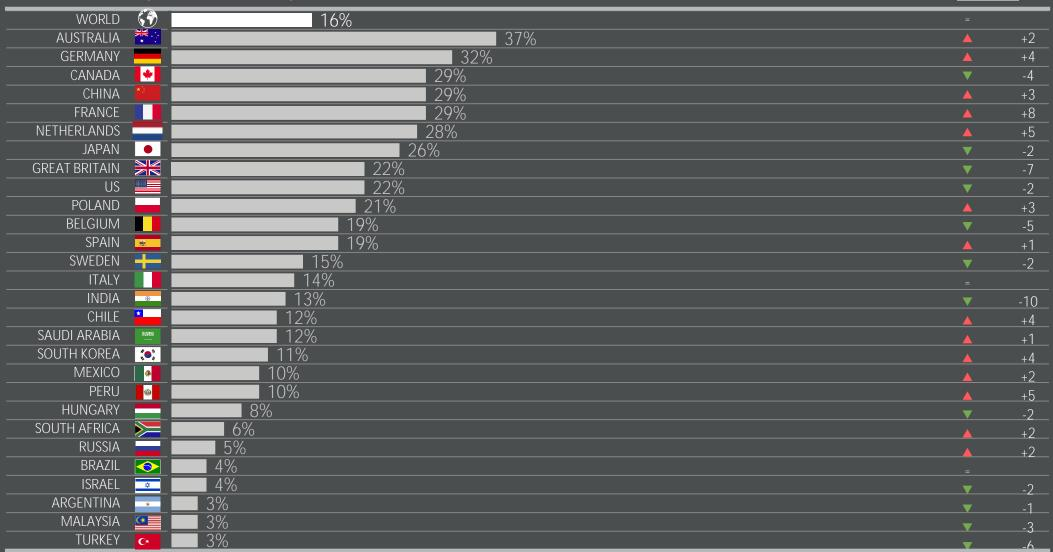
8 | CLIMATE CHANGE

Which three of the following topics do you find the most worrying in your country?

% change compared with previous month:

(%)) worried	l in .	lanuary	2020 in	each	country
-----	-----------	--------	---------	---------	------	---------







9 | IMMIGRATION CONTROL

Which three of the following topics do you find the most worrying in your country?

% change compared with previous month:

(%) worried in January 20	20 in each country	Dec 2019	9
WORLD 😚	14%	=	
GERMANY E	30%	▼	-3
US ==	28%	A	+1
BELGIUM	27%	A	+5
SWEDEN -	26%	▼	-7
GREAT BRITAIN	25%	▲	+3
TURKEY C	25%	▲	+8
PERU 👜	24%	<u> </u>	+5
CANADA 💌	23%	▼	-2
ITALY	23%	<u> </u>	+4
AUSTRALIA 👯 🗆	21%	<u> </u>	+3
FRANCE	20%	▼	1
NETHERLANDS	16%	▼	-4
SPAIN SPAIN	15%	▼	-1
HUNGARY	11%		+1
INDIA CHILE	11%	_	+6
	9%	<u> </u>	+3
JAPAN • MALAYSIA •	9%		
SOUTH AFRICA	9%		
SAUDI ARABIA	9% 	▼	-2
ISRAEL *	7%	_	+2
ARGENTINA	4%	_	+1
CHINA *	4%		
POLAND	4%	<u>▼</u>	1
RUSSIA	4%	<u>▼</u>	2 -2
MEXICO	3%	<u>▼</u>	
SOUTH KOREA (6)	3%	▼	-1 +2
BRAZIL 6	2 %		_+∠ ⊥1



10 MORAL DECLINE

Which three of the following topics do you find the most worrying in your country?

% change compared with previous month:

Dag 2010

(%) worried in Jan	uary 20	020 in each country	Dec 201	19
WORLD		14%	V	-1
CHINA		25%	▼	-1
JAPAN	•	25%	▼	-2
SAUDI ARABIA	5.900	25%	A	+1
US		23%	A	+1
MALAYSIA		22%	▼	-2
NETHERLANDS		20%	A	+2
GERMANY		18%	▼	-2
HUNGARY		18%	▼	-4
ITALY		18%	A	+6
SOUTH KOREA	(• ,	15%	▼	-5
FRANCE		13%	▼	1
RUSSIA		13%	A	+1
AUSTRALIA	*	12%	A	+1
GREAT BRITAIN		12%		-4
ISRAEL	*	12%		-9
POLAND		12%		-8
SWEDEN	噩	12%		+3
ARGENTINA	*	10%	▼	-2
CANADA	*	10%		1
MEXICO		10%	_	+1
INDIA PERU	-	9%	_	+1
TURKEY	(A)	9%		
BELGIUM	C.	8% 7%		5
CHILE	*	7%		-3
SOUTH AFRICA	>	7%		+1_
SPAIN	-	7%	_	3
BRAZIL		6%		<u>+2</u>
BIVAZIL		0/0	=	



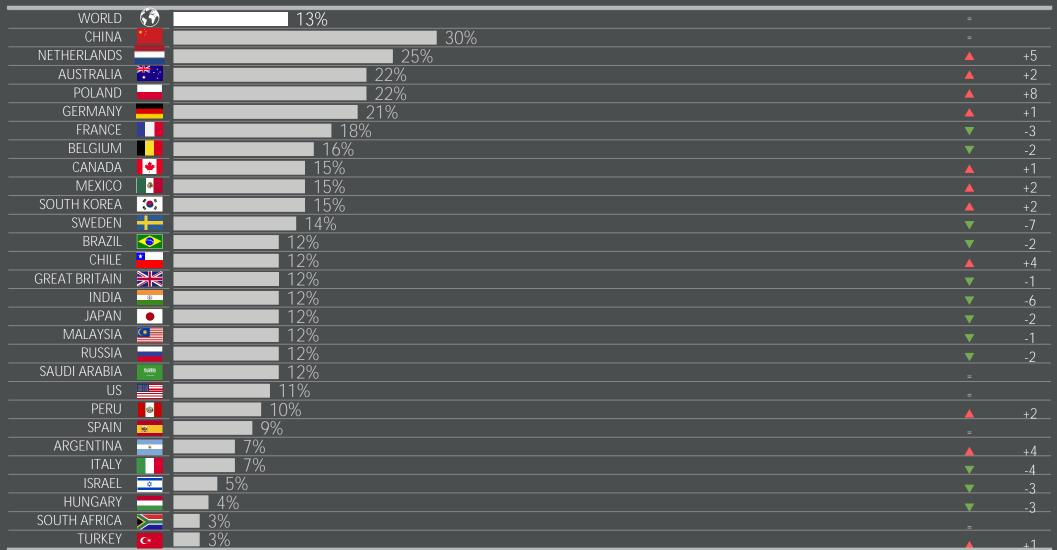
11 | THREATS AGAINST THE ENVIRONMENT

Which three of the following topics do you find the most worrying in your country?

% change compared with previous month:

(%)	worried in	January 2020 in eac	h country
-----	------------	---------------------	-----------

Dec 2019





12 | INFLATION

Which three of the following topics do you find the most worrying in your country?

% change compared with previous month:

(%) v	vorried	in .	lanuary	2020	in each	ı country	′
-------	---------	------	---------	------	---------	-----------	---

Dec 201	19
---------	----

(70) WOITICA III JAIT	uai y Zi	ozo in eden codini y	DCC	, 2017
WORLD		11%	=	
ARGENTINA	*	46%	▼	-8
CHINA		30%	▼	-4
TURKEY	C*	30%		+1
MALAYSIA	•	22%	A	+3
POLAND		14%	A	+2
CANADA	*	13%	A	+2
INDIA	*	13%	_	+3
RUSSIA		13%	▼	-1
SAUDI ARABIA	35309	13%	A	+4
AUSTRALIA	*:	10%		
MEXICO	Q.	9%		
PERU	©	9%	<u> </u>	+2
SOUTH KOREA	(0)	9%	A	+2
BRAZIL		8%	▼	-2
BELGIUM		7%	▼	
SOUTH AFRICA		7%	<u> </u>	+2
GREAT BRITAIN		6%		
JAPAN	•	6%	<u> </u>	+1
CHILE	*	5%	▼	-4
FRANCE		5%		
HUNGARY		5%	▼	-3
GERMANY	2000	4%		
US		4%	▼	-2
ITALY		3%		-2
NETHERLANDS		3%		+1_
ISRAEL	*	2%		
SPAIN	100	2%		
SWEDEN		2%		1

13 | TERRORISM

Which three of the following topics do you find the most worrying in your country?

% change compared with previous month:

(%) worried in January 20	020 in each country	Dec 20)19
WORLD 🕥	10%	▼	-1
ISRAEL <u></u>	35%	A	+5
INDIA	22%	A	+3
FRANCE	21%	▼	-2
GREAT BRITAIN	21%	A	+5
TURKEY C*	21%	▼	-13
US US	19%	A	+1
SAUDI ARABIA	18%	▼	-3
GERMANY	16%	▼	-2
SWEDEN	15%	A	+1
BELGIUM	14%	▼	-2
CHINA **	13%	<u> </u>	+5
NETHERLANDS	11%		-1
AUSTRALIA ***	10%		-2
MALAYSIA CHILE	6%		-4
	5%		-3
MEXICO	5% 5%		-2
POLAND	5% 50/		+4
PERU 🕍	5%		+1
	4%		-2
	4%		1
JAPAN • SPAIN	4% 4%		
BRAZIL	3%		-3
RUSSIA	3%	A	<u>+1</u>
HUNGARY	2%		+1
SOUTH KOREA (*)	2 /8 2 /8 2 /8		+2
ARGENTINA	■ 278 ■ 1%		+1
	■ 1%	_	



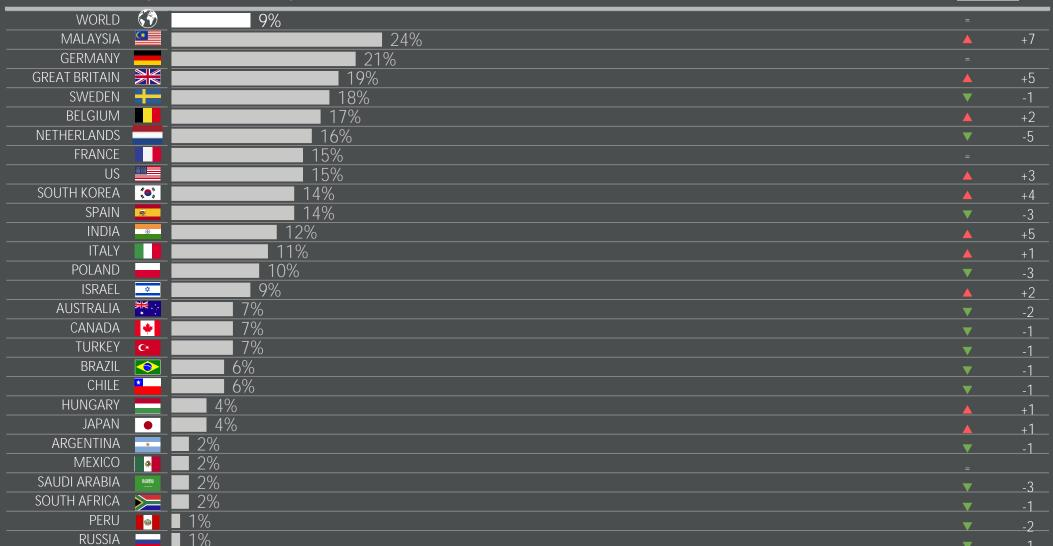
14 | RISE OF EXTREMISM

Which three of the following topics do you find the most worrying in your country?

% change compared with previous month:

(%)) worried ir	January 2020	in each country
-----	--------------	--------------	-----------------

Dec 2	2019
-------	------



15 | MAINTAINING SOCIAL PROGRAMMES

Which three of the following topics do you find the most worrying in your country?

% change compared with previous month:

(%) worried in Jan	uary 2	020 in each country	Dec 20)19
WORLD		9%	=	
JAPAN	•	33%	A	+4
SWEDEN	#	28%	A	+2
SOUTH KOREA	(9)	19%	▼	-4
CHINA	*3	17%	▼	-7
GREAT BRITAIN		14%		
POLAND		13%	▼	-1
SAUDI ARABIA	\$2919 —	12%	A	+4
NETHERLANDS		12%		
SPAIN	**	12%	A	+1
AUSTRALIA	* :	9%		-1
BELGIUM		9%		+4
RUSSIA		8%		+1
CANADA	*	7%		
GERMANY	200.00	6%		
US		6%		-1
HUNGARY		5%		
ISRAEL	*	5% 5%		-1
MEXICO	•	5%		-2
ARGENTINA		4%		+1
ITALY MALAYSIA		4%	▼	-2
BRAZIL		4%		
CHILE	*	3% 3%		
FRANCE		3%		-2
INDIA	(1)	3%		-2_
SOUTH AFRICA		2%		-2_
PERU		■ 2% ■ 1%		+1
TURKEY	C*	■ 1 <i>%</i> ■ 1%		-1_
TORRET	<u> </u>	1 70	=	



16 | CHILDHOOD OBESITY

Which three of the following topics do you find the most worrying in your country?

% change compared with previous month:

(%)	worried	in.	lanuary	2020 i	in each	country
` '			J			J

|--|

(70) (100 1113011	dai y Z	220 11 00011 0001111 y	20020	. ,
WORLD		3%	=	_
POLAND		12%	A	+7
SAUDI ARABIA	##### 	11%		
CHINA		7%	▼	-1
MEXICO	.	7%	A	+3
AUSTRALIA	*	6%	A	+1
INDIA		5%	▼	-1
NETHERLANDS		5%	A	+1
GERMANY		4%		
MALAYSIA		4%		
PERU	®	4%	A	+1
GREAT BRITAIN		3%	A	+1
SWEDEN	_	3%		
US		3%		
BELGIUM		2 %		
BRAZIL	1	2%	A	+1
CANADA	*	2%	▼	-1
ISRAEL	*	2%		1
RUSSIA		2%	A	+2
SOUTH AFRICA		2%	<u> </u>	+1
SPAIN	總	2%	<u> </u>	+1
TURKEY	C*	2%		
ARGENTINA	*	■ 1%		
CHILE		■ 1%		
FRANCE		■ 1%		
HUNGARY		■ 1% ■ 10/		1
JAPAN	•	■ 1% - 1%		
SOUTH KOREA	(0)	■ 1%	A	<u>+1</u>
ITALY		*	▼	_1_

ACCESS TO CREDIT

Which three of the following topics do you find the most worrying in your country?

% change compared with previous month:

(%) worried in January 2020 in each country	Dec 2019
WORLD 🚱 🔲 2%	=
CHINA 100	13

WORLD		2%	=	_
CHINA	*)	10%	<u> </u>	+3
HUNGARY		4%	A	+2
POLAND		4%		+2
RUSSIA		4%	▼	-1
ARGENTINA	*	3%	A	+2
AUSTRALIA	*	3%	A	+1
CANADA	*	3%	A	+1
ITALY		3%	A	+1
BELGIUM		■ 2%	▼	-1
BRAZIL		2 %	A	+1
ISRAEL	❖	■ 2%		
JAPAN		2 %		
MALAYSIA		■ 2%		
Saudi Arabia	#2009 ——	2 %	▼	-5_
NETHERLANDS		2%	A	+1
SOUTH AFRICA		2 %	A	+1
SOUTH KOREA	(9)	■ 2%	▼	-1
SWEDEN		2 %	A	+1
CHILE	*	■ 1%		
FRANCE		■ 1%		
GERMANY		■ 1%	▼	1
GREAT BRITAIN		■ 1%		
INDIA	*	<u>1</u> %		-2
PERU	©	<u>1</u> %		1
SPAIN	瘢	<u>1</u> %		1
TURKEY	C×	<u>1</u> %		1
US		■ 1%		
MEXICO	•	*	_	_1_



METHODOLOGY

METHODOLOGY

The survey is conducted monthly in 28 countries around the world via the Ipsos Online Panel system. The countries included are Argentina, Australia, Belgium, Brazil, Canada, Chile, China, France, Great Britain, Germany, Hungary, India, Israel, Italy, Japan, Malaysia, Mexico, Peru, Poland, Russia, Saudi Arabia, Serbia, South Africa, South Korea, Spain, Sweden, Turkey and the United States of America.

A survey with an unweighted probability sample of this size would have an estimated margin of error of +/- 3.1 percentage points for a sample of 1,000 and an estimated margin of error of +/- 4.5 percentage points for a 500 sample 19 times out of 20.

For the results of the survey presented herein, an international sample of 19,508 adults aged 18-74 in the US, South Africa, Turkey, Israel and Canada, and age 16-74 in all other countries, were interviewed between December 20th 2019 and January 3rd 2020. Approximately 1000+ individuals participated on a country by country basis via the Ipsos Online Panel.

The precision of Ipsos online polls are calculated using a credibility interval with a poll of 1,000 accurate to +/- 3.1 percentage points and of 500 accurate to +/- 4.5 percentage points. For more information on the Ipsos use of credibility intervals, please visit the Ipsos website.

Weighting has been employed to balance demographics and ensure that the sample's composition reflects that of the adult population according to the most recent country census data.

In 17 of the 28 countries surveyed internet penetration is sufficiently high to think of the samples as representative of the wider population within the age ranges covered: Argentina, Australia, Belgium, Canada, France, Germany, Hungary, Israel, Italy, Japan, Poland, Serbia, South Korea, Spain, Sweden, Great Britain and United States.

Brazil, Chile, China, India, Malaysia, Mexico, Russia, Peru, Saudi Arabia, South Africa and Turkey have lower levels of internet penetration and so these samples should not be considered nationally representative, and instead be considered to represent a more affluent, connected population. These are still a vital social group to understand in these countries, representing an important and emerging middle class.

FOR MORE INFORMATION

Simon Atkinson

Chief Knowledge Officer

simon.atkinson@ipsos.com

Gideon Skinner

Research Director

🕏 gideon.skinner@ipsos.com

Teodros Gebrekal

Researcher

★ teodros.gebrekal@ipsos.com